







2012 Smart, Safe & Sober Calendar





Move Over Law

More than 160 U.S. law enforcement officers have been killed since 1999 after being struck by vehicles along America's highways. "Move Over, America" is the first nationally coordinated effort to educate Americans about "Move Over" laws and how they help protect the law enforcement officers who risk their lives protecting the public. Virginia is one of 49 states with a law that requires motorists to "Move Over" and change lanes to give safe clearance to law enforcement officers on roadsides.

The "Move Over' law in Virginia was amended in 2010 to include not just red and blue lights, but also flashing amber lights for construction workers and tow truck drivers. (Code of Virginia § 46.2-921.1)



Sunday	Monday	Tuesday	Wednesday	Thursday	Friday	Saturday
New Year's Day	New Year's Day, Obs. STATE HOLIDAY	3	4	5	Epiphany	7
	Buzzed Driving IS Drunk	 Driving: Super Bowl Impaire 	l d Driving Prevention Campai	 gn (www.trafficsafetymarke	ting.gov/superbowl)	
2011 Holiday Impaired Dri	iving Enforcement Campaign					
8	9	10		12	Lee-Jackson Day STATE HOLIDAY	14
Buzzed Driving IS Drun	k Driving: Super Bowl Impair	red Driving Prevention Camp	n aign (www.trafficsafetymark I	reting.gov/superbowl)		
	7.0 16 11 7.1	701	7.0	7.0		
15	Martin Luther King, Jr. Day STATE HOLIDAY		18	19	20	21
Buzzed Driving IS Drun	k Driving: Super Bowl Impain	red Driving Prevention Camp	aign (www.trafficsafetymark	seting.gov/superbowl)		
	07	Ω	00	00	OM	
22	23	24	25	26	27	28
	k Driving: Super Bowl Impair			xeting.gov/superbowl)		
Transportation Research	Board (TRB) Annual Meetin	g (www.trb.org/meeting) - V	Nashington, DC			
\bigcirc	70	77			December 2011	February 2012
20	UU	31			SMTWTFS	SMTWTFS
Super Bowl Impaired Dr	riving Prevention Campaign	2011-12 DMV				1 2 3 4 5 6 7 8 9 10 11
		Traffic Safety Grant Quarterly Reports Due			18 19 20 21 22 23 24	12 13 14 15 16 17 18 19 20 21 22 23 24 25
		(www.dmvnow.com)			25 26 27 28 29 30 31	KU K1 KO KB





























Officer Belt Use

Over the past decade, traffic accidents have been a major cause of deaths among law enforcement officers, usually second to gunfire, but some years higher. NHTSA examined 733 fatal police vehicle crashes from 1980 through 2008 — not including motorcycles — and found more than 40 percent of the officers weren't restrained. Mandatory law enforcement seat belt policies are critical to protecting the safety of our officers.

Officers: Don't take chances with your life! BUCKLE UP... for your family, your fellow officers, and for everyone you serve and protect!



Sunday	Monday	Tuesday	Wednesday	Thursday	Friday	Saturday
			National Freedom Day	Groundhog Day	3	Prophet's Birthday
			Super Bowl Impaired Dr	iving Prevention Campaign	(www.trafficsafetymarketing	S.gov/superbowl)
Change David Granders			Mrs. DIGh arrest		7.0	7.7
Super Bowl Sunday	6	7	Tu B'Shevat	9	10	
Super Bowl Campaign						
7 (Lincoln's		☐ ✓ Valentine's Day		7.0	1712	10
Lincoln's Birthday	13	Valentine's Day	15	16	17	18
10	George Washington		Ash Wednesday	23	24	25
19	Day STATE HOLIDAY	61	66	60	64	60
26	27	28	29		January 2012	March 2012
\sim	\sim 1	NU	NU		S M T W T F S 1 2 3 4 5 6 7	S M T W T F S
					8 9 10 11 12 13 14 15 16 17 18 19 20 21	4 5 6 7 8 9 10
					22 23 24 25 26 27 28 29 30 31	



Hampton Roads Area "Old, Used, Borrowed and Abused Child Safety Seat Round-Up" (www.drivesafehr.org)





🚹 www.smartsafeandsober.org

POLICE









Bike & Pedestrian Safety

Each year, pedestrian fatalities comprise about 12% of all traffic fatalities nationally and there are approximately 4,000 pedestrian deaths. Another 59,000 pedestrians are injured in roadway crashes each year in the United States.

Motorists should look for pedestrians and bicyclists, and yield to them when turning across sidewalks. Scan enough of the sidewalk to see higher-speed bicyclists. Pedestrians can avoid crashes by paying attention to motor vehicle and bicycle traffic. Crosswalks may be marked or painted on the street. In addition, crosswalks occur wherever sidewalks meet the street and where streets intersect. This type of crosswalk is called an "unmarked crosswalk" in the Code of Virginia.

For more about bike and pedestrian safety practices and laws, visit www.bikewalkvirginia.org.

















Sunday	Monday	Tuesday	Wednesday	Thursday	Friday	Saturday
February 2012 S M T W T F S 1 2 3 4 5 6 7 8 9 10 11 12 13 14 15 16 17 18 19 20 21 22 23 24 25 26 27 28 29	April 2012 S M T W T F S 1 2 3 4 5 6 7 8 9 10 11 12 13 14 15 16 17 18 19 20 21 22 23 24 25 26 27 28 29 30			1	2	3
4	5	6	7	Purim	9	10
Daylight Savings Time Begins (+1 hr)	12	13	14	15	16	St. Patrick's Day
Checkpoint Strikeforce: S	t. Patrick's Day Impaired Dr	iving Enforcement Campaign	(www.trafficsafetymarketing	g.gov)		
				2012-13 DMV Traffic Safety Grant Applications Due (www.dmvnow.com)		St. Patrick's Day Campaign Twitter Party
18	19	Spring Begins	21	Traffic Safety Grant Applications Due	23	St. Patrick's Day Campaign Twitter Party


March







www.smartsafeandsober.org




Distracted Driving

Distracted driving is any non-driving activity a person engages in that has the potential to distract him or her from the primary task of driving and increases the risk of crashing. Research on distracted driving reveals some

surprising facts:

- 20 percent of injury crashes in 2009 involved reports of distracted driving. (NHTSA).
- Of those killed in distracted driving-related crashes, 995 involved reports of a cell phone as a distraction (18% of fatalities in distraction-related crashes). (NHTSA)
- In 2009, 5,474 people were killed on U.S. roadways and an estimated additional 448,000 were injured in motor vehicle crashes that were reported to have involved distracted driving. (FARS and GES)
- The age group with the greatest proportion of distracted drivers was the under-20 age group 16 percent of all drivers younger than 20 involved in fatal crashes were reported to have been distracted while driving. (NHTSA)
- Drivers who use hand-held devices are four times as likely to get into crashes serious enough to injure themselves. (Source: Insurance Institute for Highway Safety)
- Using a cell phone use while driving, whether it's hand-held or hands-free, delays a driver's reactions as much as having a blood alcohol concentration at the legal limit of .08 percent. (Source: University of Utah)

ONE TEXT OR CALL COULD
WRECK
IT ALL



Sunday	Monday	Tuesday	Wednesday	Thursday	Friday	Saturday		
April Fool's Day Palm Sunday	Va. Assn. of Chiefs of Poli (www.vachiefs.org)- Henry	ico, VA	4	5	Good Friday	First Day of Passover		
	2012 Mid-Atlantic DUI Co	nference (www.vbgov.com/d	ui) – Virginia Beach, VA					
Easter Sunday	9	10	11	12	13	Last Day of Passover		
15	Emancipation Day (DC)	Tax Day	18	19	20	21		
			2011 VA Law Enforcement Challenge Entries Due to VACP!					
Earth Day	23	24	25	26	27	28		
	National Work Zone Awareness Week (www.workzonesafety.org & http://safety.fhwa.dot.gov/wz)							
			Virginia Sheriffs' Institut (http://vasheriffsinstitute	se Spring Conference & VSA .org/conference/) - Newport	Exhibition News, VA			
29	30				March 2012 SMTWTFS	May 2012 SMTWTFS		
	2011-12 DMV Traffic Safety Grant Quarterly Reports Due (www.dmvnow.com)				1 2 3 4 5 6 7 8 9 10 11 12 13 14 15 16 17 18 19 20 21 22 23 24 25 26 27 28 29 30 31	1 2 3 4 5 6 7 8 9 10 11 12 13 14 15 16 17 18 19 20 21 22 23 24 25 26		





National Distracted Driving Awareness Month (www.drivesmartva.org, www.distraction.gov & www.focusdriven.org) **& Alcohol Awareness Month** (www.nih.gov)





f www.smartsafeandsober.org















2012 Seat Belt Usage Rate Goal:

82.5%










Occupant Protection

Nationwide, there were 23,382 occupants of passenger vehicles killed in motor vehicle traffic crashes in 2009, and 53% of fatally injured passenger vehicle occupants were NOT wearing seat belts at the time of the fatal crashes. Among young adult passenger vehicle occupants 18 to 34 who were killed in crashes, 63 percent were not buckled up. Passenger vehicle occupants aged 13 to 15 years have the highest percentage (67%) of all age groups to be fatally injured and unrestrained in crashes. Men are less likely than women to buckle up and pickup truck drivers and occupants continue to have lower restraint use rates than occupants of other vehicles.

'Click It or Ticket' works! The program has helped increase the observed national belt usage rate to an all-time high of 85% in 2010, up from just 58% in 1994. In Virginia, the rate has improved to nearly 81.8% in 2011, up from 69.9% in 2000.



Sunday	Monday	Tuesday	Wednesday	Thursday	Friday	Saturday
		May Day Keep Kids Alive — Drive 25 Day (www.keepkidsalive-drive25.org)	2	3	4	Cinco de Mayo
6	7	8	9	10	Click It or Ticket Pre-Mobilization Seat Belt Surveys Due!	12
Mother's Day	14	Peace Officers Memorial Day	16	17	18	Armed Forces Day
National Police Week (wv		ention. Comment Drotoction I	Education & Media Wave (www	w amantaafaan daahan ang		
	Bike-to-Work Week (www		addanon & media wave (www	w.siiiai isaieaiiusobei.oig)		Safe Boating Week
					Bike-to-Work Day	
20	21	22	23	24	25	26
National EMS Week (www						
Click It or Ticket	Click It or Ticket Mobiliz	cation: Occupant Protection I	High-Visibility Enforcement W	ave with Media (www.smart	safeandsober.org)	
National Safe Boating W	Jeek (www.safeboatingcounc	il.org)		GYOTH THE CONTRACT TO THE	GLOW The Comment With	
Pentecost Shavuot	Memorial Day STATE HOLIDAY	29	30	GIOT Enforcement Blitz	CIOT Enforcement Blitz April 2012 S M T W T F S 1 2 3 4 5 6 7	June 2012 SMTWTFS 1 2
Click It or Ticket Enfor	cement Wave				8 9 10 11 12 13 14 15 16 17 18 19 20 21 22 23 24 25 26 27 28 29 30	3 4 5 6 7 8 9 10 11 12 13 14 15 16 17 16 19 20 21 22 23 24 25 26 27 28 29 30



National Motorcycle Safety Awareness Month (www.nhtsa.gov),
National Bike Month (www.bikemonth.com), Older Virginians Month &
National Youth Traffic Safety Month (www.noys.gov)





www.smartsafeandsober.org









Commercial Motor Vehicle Safety

Roadcheck (June 5-7) is the largest targeted enforcement program on commercial vehicles in the world, with an average of 14 trucks or buses being inspected every minute from Canada to Mexico during a 72-hour period. Since its inception in 1988, the roadside inspections conducted during Roadcheck have numbered over 1 million, resulting in more than 220 lives saved and 4,045 injuries avoided.

The **Operation Air Brake** campaign (Sept. 9-15) is a joint effort among federal, state, and local commercial vehicle enforcement and industry to promote commercial vehicle brake safety. Brake failures are a causative factor in almost 30% of CMV crashes and this campaign aims to reduce the number of highway crashes caused by faulty braking systems by conducting roadside inspections and educating drivers, mechanics and others on the importance of proper brake inspection, maintenance and operation.

The Commercial Vehicle Safety Alliance (CVSA) is calling on all drivers to make a difference by reducing aggressive and distracted driving to save lives across North America with its annual **Operation Safe Driver** campaign (Oct. 14-20). Aggressive and unsafe driving behaviors by truck and bus drivers, as well as the passenger car drivers operating unsafely around them, are primary factors in more deaths on our roadways than a 737 airplane crashing every other week (approximately 4,000 North American deaths each year.) To learn more about each of these programs, visit www.cvsa.org/programs.



Sunday	Monday	Tuesday	Wednesday	Thursday	Friday	Saturday
May 2012	July 2012]	2
	1 2 3 4 5 6 7				Click It or Ticket Mobil	lization
6 7 8 9 10 11 12 13 14 15 16 17 18 19	8 9 10 11 12 13 14 15 16 17 18 19 20 21					
20 21 22 23 24 25 26 27 28 29 30 31	22 23 24 25 26 27 28 29 30 31					
3	4	5	6	7	8	0
Click It or Ticket	Click It or Ticket Mobiliz	ation: Evaluation Wave (ww	w.smartsafeandsober.org)			
National Tire Safety Week	(www.safercar.gov)					
		(Commercial Vehicle) Road	icheck 2012 (www.cvsa.org/pr	rograms/int_roadcheck.php)	Click It or Ticket Post-Mobilization Seat	
10	77	12	13	Flag Day	Belt Surveys Due!	16
Click It or Ticket		16	10	7.7	Click It or Ticket	10
					Enforcement Data Due!	National Sheriffs'
				2010 7 : 6		Assn. Conference
7 Father's Day	7.0	Juneteenth	Summer Begins	2012 Litesavers Conteren	ce (www.lifesaversconference	
1/	18	19	20	21	22	23
	-		w.checkpointstrikeforce.net o	& www.stopimpaireddriving	.org)	
National Sheriffs' Assn.	Annual Conference (www.sl	neriffs.org) – <i>Nashville, TN</i>				
	Motorcycle to Work Day (www.ridetowork.org)					
24	25	26	27	28	20	30
Checkpoint Strikeforce:	4th of July Impaired Driving					
			CLICK			







National Safety Month (www.nsc.org/NSM)

POLICE

HOWAKER VA.







🚹 www.smartsafeandsober.org



Speed

Speed has remained a consistent factor in nearly one-third of all fatal crashes for more than 10 years, and younger drivers (16-24) continue to be the largest group of drivers in speed-related fatal crashes. In 2010 in Virginia, there were 24,566 speed-related crashes, which resulted in 294 fatalities and 14, 406 injuries. The most speed-related crashes were in December (2,932); the months of January, February, June and October all recorded more than 2,000 crashes per month. The most fatalities were recorded in May (32) August (31) and December (31). The vast majority of speed-related crashes occurred in good weather (18,838) which also resulted in the majority of the fatalities (257 of the total 294); 124 of the 294 speed-related fatalities in 2010 occurred during daylight hours.



Sunday	Monday	Tuesday	Wednesday	Thursday	Friday	Saturday
]	2	3	Independence Day STATE HOLIDAY	5	6	7
Checkpoint Strikeforce:	4th of July Campaign					
8	9	10		12	13	14
15	16	17	18	19	Ramadan Begins	21
Parent's Day	23	24	25	26	27	28
Tisha B'Av	70	[7]			T 0010	A
20 minus Briv	30	31			June 2012 SMTWTFS	August 2012 SMTWTFS
		2011-12 DMV			1 2 3 4 5 6 7 8 9	1 2 3 4 5 6 7 8 9 10 11
		Traffic Safety Grant Quarterly Reports Due			10 11 12 13 14 15 16	12 13 14 15 16 17 18 19 20 21 22 23 24 25
		(www.dmvnow.com)			24 25 26 27 28 29 30	











Intersection Safety

About 20 percent of our nation's traffic fatalities occur in roadway intersections. Intersection dangers are compounded when we add the element of speeding motorists who disregard traffic controls. Despite improved intersection design and more sophisticated applications of traffic engineering measures, the annual toll of human loss due to motor vehicle crashes has not substantially changed in more than 25 years. Red-light running continues to be a serious factor in intersection safety. For more information, see http://saferoadssavelives.org/



Sunday	Monday	Tuesday	Wednesday	Thursday	Friday	Saturday
July 2012 SMTWTFS	September 2012 SMTWTFS]	2	3	4
1 2 3 4 5 6 7	1					
8 9 10 11 12 13 14 15 16 17 18 19 20 21 22 23 24 25 26 27 28	9 10 11 12 13 14 15					
29 30 31	23/ 24 25 26 27 28 29	10.1				
5	6	19	8	9	10	
National Stop on Red Wee	k (http://saferoadssavelives.	org/stop-on-red-week/)				
7.0	7.77	7 /		7.0	712	7.0
12	13	14	19	10]'/	18
Va. Association of Chiefs	of Police Annual Conference	(www.vachiefs.org) - Roano		mpaired Driving National En	forcement Crackdown	
	2011 Va. Law Enforcement Challenge Awards Luncheon		•			
Eid Al-Fitr	(TENTATIVE)	21	22	23	9/	25
(End of Ramadan)	60	61	66	20	64	20
Checkpoint Strikeforce:	Impaired Driving National E	nforcement Crackdown (www	w.checkpointstrikeforce.net &	& www.stopimpaireddriving.c	org)	
26	27	28	20	30	[3]	
Governor's Highway Safet	X Association Annual Meeti	ng (www.ghsa.org) - Baltimo	ore, MD		OI	
Checkpoint Strikeforce:	Impaired Driving National E	nforcement Crackdown (www	l w.checkpointstrikeforce.net &	k www.stopimpaireddriving.	org)	
				Border to Border (www.smartsafeandsober.org)		






National Back to School Month (www.safekids.org)













Child Passenger Safety

Teaching families how to safely transport their children is the heart of the Safe Kids Buckle Up program. Using car seats, booster seats and seat belts the right way on every ride saves lives.

Motor vehicle crashes are the leading cause of death among children ages 3 to 14.

Correctly used child safety seats are extremely effective and reduce the risk of death as much as 71%.

Nearly 73% of child restraints are not installed or used correctly. Nearly half of kids 14 and under who died in crashes were completely unrestrained.

CHILD RESTRAINT LAW: PRIMARY ENFORCEMENT

 $\S46.2\text{-}1095$ (A) — Summons driver if they fail to properly secure a child up to age eight in a child restraint device which meets federal standards. Rear facing restraints shall be placed in the back seat. If there is no back seat, the front seat may be used if the passenger side air bag is deactivated. $\S46.2\text{-}1095$ (B) — Summons driver if they are transporting a person at least eight years of age, but less than 18 years of age, who is not properly secured by an appropriate safety belt system.

§46.2-1100 – Use of a standard seat belt is permitted if the child is at least four years old but less than eight years old and their weight and size would make use of an approved child restraint impractical. The driver must carry a waiver signed by a Virginia physician. (Note: Booster seats are available for children up to 100 pounds in weight and seats with an internal harness are avalable for children up to 80 pounds.).

 $\S46.2\text{-}1095$, $\S46.2\text{-}1096$ & $\S46.2\text{-}1099$ — Exemptions: interior design makes use impractical, public transportation, bus, school bus, farm vehicle, medical reasons if physician statement is displayed, taxicabs, executive sedans, and limousines. c46.2-1156.1 — No person under age 16 shall be transported in the rear cargo area of a pickup truck. There are exemptions for certain parades and farming operations.

SAFETY BELT LAW: SECONDARY ENFORCEMENT

§46.2-1094 – Summons driver and each passenger 18 years of age and older occupying the front seat who is not wearing a safety belt. Exceptions: mail carriers, newspaper delivery persons, taxi drivers and passengers, certain law enforcement officers, waste collectors, meter readers and persons with physical or medical disability waivers.



Sunday	Monday	Tuesday	Wednesday	Thursday	Friday	Saturday
August 2012 SMTWTFS	October 2012 SMTWTFS]
1 2 3 4 5 6 7 8 9 10 11	1 2 3 4 5 6 7 8 9 10 11 12 13					Checkpoint Strikeforce
12 13 14 15 16 17 18 19 20 21 22 23 24 25	14 15 16 17 18 19 20 21 22 23 24 25 26 27					
26 27 28 29 30 31	28 29 30 31 Cabor Day STATE HOLIDAY	1	5	6	l?	8
Checkpoint Strikeforce: 1	O					O
Grandparent's Day	10	Patriot Day	12	13	14	15
		lkvirginia.org & www.drives.				
	e Safety Week (www.cvsa.or ence (www.virginiasheriffs.c	g/programs/op_airbrake.php 	p)			
7.0	7 (~) Rosh Hashanah	18	10	$\cap \cap$	<u> </u>	Autumn Begins
Child Passenger Safety We	eek (www.nhtsa.gov)	10	19	20	21	んん
	 (National Seat Check Saturday
						(www.nhtsa.gov)
23	24	25	26 Yom Kippur	27	28	29
						IACP Conference
30						
IACP Conference						

September



National Alcohol Recovery Month (www.recoverymonth.gov)





ff www.smartsafeandsober.org





Teen Drivers

Motor vehicle crashes are the leading cause of death for U.S. teens, accounting for more than one in three deaths in this age group. Per mile driven, teen drivers ages 16 to 19 are four times more likely than older drivers to crash. Teens also are most likely to ride <u>unbuckled</u>. Among teen drivers, those at especially high risk for motor vehicle crashes are:

- Males: In 2006, the motor vehicle death rate for male drivers and passengers ages 15 to 19 was almost two times that of their female counterparts.
- Teens driving with teen passengers: The presence of teen passengers increases the crash risk of unsupervised teen drivers. This risk increases with the number of teen passengers.
- Newly licensed teens: Crash risk is particularly high during the first year that teenagers are eligible to drive.



Sunday	Monday	Tuesday	Wednesday	Thursday	Friday	Saturday
	First Day of Sukkot	2	3	4	5	6
	International Assn. of C	hiefs of Police Annual Conf	erence – San Diego, CA			
		2011 National LE Challenge Awards - San Diego, CA				
Last Day of Sukkot	Columbus Day STATE HOLIDAY Shemini Atzeret	Simehat Torah	10		12	13
Drive Safely Work Week (1	nttp://trafficsafety.org/drive	safelyworkweek)				
14	15	16	17	18	19	20
Operation Safe Driver: Tec	ens & Trucks Sharing the Ro	oad (www.cvsa.org/osd)				
	Put the Brakes on Fatalities Day (www.brakesonfatalities.org)				Eid al-Adha	
21	22	23	24	25	20 Eld SI-Adlis	27
National Teen Driver Safe						
	National School Bus Safet	y Week (www.napt.org)				
28	29	30	Halloween		September 2012 SMTWTFS	SMTWTFS
Buzzed Driving IS Drunk I	Int'l Forum on Traffic Reco	rds & Highway Info Systems riving Campaign (www.traffic				1 2 3 4 5 6 7 8 9 10 11 12 13 14 15 16 17 18 19 20 21 22 23 24 25 26 27 28 29 30

October



Walk to School Month (www.walktoschool.org) & Pedestrian Safety Month (www.walkableamerica.org)





🚮 www.smartsafeandsober.org


Motorcycle Safety

Va. Code §46.2-833 was amended in 2011 to allow motorcycle and moped drivers and bicycle riders, in certain situations, to proceed through intersections controlled by traffic lights showing steady red signals. Riders must come to a full stop for two complete cycles of the traffic light, or for two minutes, whichever is shorter, exercise due care as required by law, treat the traffic light as if it were a stop sign, determine that it is safe to proceed, and yield the right-of-way to the driver of any vehicle approaching from either direction on the other road.









Sunday	Monday	Tuesday	Wednesday	Thursday	Friday	Saturday
October 2012 S M T W T F S 1 2 3 4 5 6 7 8 9 10 11 12 13	December 2012 S M T W T F S 1 2 3 4 5 6 7 8			Halloween Campaign	2	3
14 15 16 17 18 19 20 21 22 23 24 25 26 27 28 29 30 31 / Daylight Savings	9 10 11 12 13 14 15 16 17 18 19 20 21 22 23 24 25 26 27 28 29	Election Day	N	0		
Time Ends (-1 hr)	5	6 Biochon Bay	44th Military/Civilian Co (www.smartsafeandsober.com	nference (TENTATIVE)	9	10
	2011-12 DMV Traffic Safety Grant Final Reports Due (www.dmvnow.com)		(WWW.binatestatestatestatestatestatestatestates	76) 10 24503, 11		
Veterans Day	Veterans Day, obs. STATE HOLIDAY	13	14	15	16	17
Click It or Ticket: Novemb	er Occupant Protection Mini	-Mobilization (www.smartsaf	reandsober.org)			
Click It or Ticket	19	20	State Offices Close at Noon	Thankegiving Day STATE HOLIDAY	23 STATE HOLIDAY	24
OHER IS OF THERES						
25	26	27	28	29	30	
			Click It or Ticket Mini-Mobilization Enforcement Data Due!			
Buzzed Driving IS Drunk D	Priving: Holiday Season Impa	hired Driving Campaign (www	v.trafficsafetymarketing.gov))		

November















Impaired Driving

Every day, almost 30 people in the United States die in motor vehicle crashes that involve an alcohol-impaired driver. This amounts to one death every 48 minutes.

The annual cost of alcohol-related crashes totals more than \$51 billion.

How big is the problem?

- In 2009, 10,839 people were killed in alcohol-impaired driving crashes, accounting for nearly one-third (32%) of all traffic-related deaths in the United States.
- Of the 1,314 traffic deaths among children ages 0 to 14 years in 2009, 181 (14%) involved an alcohol-impaired driver.
- Of the 181 child passengers ages 14 and younger who died in alcohol-impaired driving crashes in 2009, about half (92) were riding in the vehicle with the alcohol-impaired driver.
- In 2009, more than 1.4 million drivers were arrested for driving under the influence of alcohol or narcotics. That's less than one percent of the 147 million self-reported episodes of alcohol-impaired driving among U.S. adults each year.
- Drugs other than alcohol (e.g., marijuana and cocaine) are involved in about 18% of motor vehicle driver deaths. These other drugs are often used in combination with alcohol.



Sunday	Monday	Tuesday	Wednesday	Thursday	Friday	Saturday
November 2012	January 2013					
S M T W T F S 1 2 3	S M T W T F S 1 2 3					Buzzed Driving
4 5 6 7 8 9 10 11 12 13 14 15 16 17	4 5 6 7 8 9 10					
18 19 20 21 22 23 24	18 19 20 21 22 23 24					
25 26 27 28 29 30	25 26 27 28 29 30 31	1			\sim	
\gtrsim	3	4	5	0	1	8
Buzzed Driving IS Drunk	Driving: Holiday Season Imp	aired Driving Awareness Cam	paign (www.trafficsafetymar	keting.gov)		
First Day of Hanukkah	10	77	12	13	14	15
Buzzed Driving: Holiday	y Season Impaired Driving Av	vareness Campaign		Coliday Season Impaired Driv	ing Enforcement Campaign	
			-			
☐ Last Day of	7 12	7.0	7.0		Winter Begins	
Hanukkah	1'/	18	19	20	Winter Begins	22
Checkpoint Strikeforce:	Holiday Season Impaired Dr	ving Enforcement Campaign	(www.checkpointstrikeforce	.net & www.stopimpaireddri	ving.org)	
23	Christmas Eve STATE HOLIDAY	Christmas Day STATE HOLIDAY	Kwanzaa Begins	27	28	20
	κ_{\perp}		(www.checkpointstrikeforce	net & www.stopimpaireddriv	vine ore)	\sim
70	New Year's Eve	0				
00	OT					
CPSF: Holiday Season Impa	tired Driving Enforcement					

December



National Drunk & Drugged Driving Prevention (3D) Month (www.madd.org & www.stopimpaireddriving.org)





🚹 www.smartsafeandsober.org

VIENNA VIRGINIA

Smart, Safe & Sober Partnership Contacts

Virginia Highway Safety Office

BRISTOL REGION

Monty G. Mills, CTSP Manager

(Program Emphasis Areas: Mature & Teen Drivers, Bike & Pedestrian Safety) DMV Wythville C/S Center 800 E. Main Street, Suite 100 Wytheville, Va 24382 Phone #: (276) 228-8698 Fax #: (276) 228-0548 monty.mills@dmv.virginia.gov

FAIRFAX REGION

Bob Weakley, CTSP Manager (& Acting Statewide Program Manager)

(Program Emphasis Area:
Aggressive Driving)
DMV Franconia C/S Center
6306 Grovedale Drive
Alexandria, VA 22310
Phone #: (703) 313-9443
Fax #: (703) 922-6875
bob.weakley@dmv.virginia.gov

PORTSMOUTH REGION

Dwight Jenkins, CTSP Manager

P. O. Box 542 Ark, VA 23003 Phone #: (804) 699-0364 dwight.jenkins@dmv.virginia.gov

RICHMOND REGION

Butch Letteer, CTSP Manager

(Program Emphasis Area: Alcohol)
Chesterfield County C/S Center
610 Johnston Willis Drive
Richmond, VA 23236
Phone #: (804) 378-3431
Fax #: (804) 378-3440
Mobile #: (804) 221-2963
butch.letteer@dmv.virginia.gov

ROANOKE REGION

Steve Goodwin, CTSP Manager

(Program Emphasis Area: Youth Traffic Safety & Police Traffic Services) 5220 Valley Park Drive Roanoke, Virginia 24019 Office: (540) 204-9423 Fax: (540) 561-7522 steve.goodwin@dmv.virginia.gov

STAUNTON REGION

Doug Stader, CTSP Manager

(Program Emphasis Area: Traffic Records) DMV Harrisonburg C/S Center 3281 Peoples Drive Harrisonburg, VA 22801 Phone #: (540) 801-0374 Fax #: (540) 801-0847 doug.stader@dmv.virginia.gov

STATEWIDE

Bruce Biondo, CTSP Manager

(Program Emphasis Area:
Motorcycle Safety)
2300 West Broad Street, Room 405
P.O. Box 27412
Richmond, VA 23269 -0001
Phone #: (804) 367-8074
Fax #: (804) 367-6031
bruce.biondo@dmv.virginia.gov

Kimberly Burt, CTSP Manager

(Program Emphasis Area: State Agencies & Non-Profits) 2300 West Broad Street, Room 405 P.O. Box 27412 Richmond, VA 23269 -0001 Phone #: (804) 367-4385 Fax #: (804) 367-6031 kimberly.burt@dmv.virginia.gov

Mary Ann Rayment, Occupant Protection/Media Coordinator

DMV Buckner Blvd C/S Center 3551 Buckner Boulevard Virginia Beach, VA 23456 Phone #: (757) 416-1741 Fax #: (757) 471-4898 Mobile#: (757) 406-5033 maryann.rayment@dmv.virginia.gov

WEBSITE

www.dmvnow.com/highwaysafety

Virginia Association of Chiefs of Police

STAFF

Dana Schrad, Executive Director

Mobile #: (804) 338-9512 dana@vachiefs.org

Erin Schrad, Communications Manager

Mobile #: (804) 512-5162 erin@vachiefs.org

C. Suzanne Robinson, Finance Manager

suzanne@vachiefs.org

MAIN OFFICE INFO

1606 Santa Rosa Road, Suite 134 Henrico, VA 23229 Phone #: (804) 285-8227 Fax #: (804) 285-3363

WEBSITE & SOCIAL MEDIA

www.vachiefs.org www.facebook.com/vachiefs www.twitter.com/vachiefs

DRIVE SMART® Virginia

STAFF

Janet Brooking, Executive Director

janet.brooking@drivesmartva.org

Kristin Smolenski, Project Manager – Trucking Programs

kristin.smolenski@drivesmartva.org

Gail Merridew, Grants & Operations Coordinator

gail.merridew@drivesmartva.org

Rob Richardson, Public Relations & Outeach Manager

rob.richardson@drivesmartva.org

MAIN OFFICE INFO

P.O. Box 25245 Richmond, VA 23260 Phone #: (804) 340-2870

WEBSITE & SOCIAL MEDIA

www.drivesmartva.org www.facebook.com/drivesmartva www.twitter.com/drivesmartva

Virginia State Police

STAFF

Bud Cox, Management Lead Analyst Field Operations

7700 Midlothian Turnpike Richmond, VA 23235 Phone #: (804) 674-2127 Fax #: (804) 674-2132 Bud.Cox@vsp.virginia.gov

WEBSITE & SOCIAL MEDIA

www.vsp.virginia.gov www.facebook.com/ VirginiaStatePolice

Virginia Sheriffs' Association

STAFF

John Jones, Executive Director

701 East Franklin Street, Suite 706 Richmond, VA 23219 Phone #: (804) 225-7152 Fax #: (804) 225-7162 vsavsi@virginiasheriffs.org

WEBSITI

www.virginiasheriffs.org



Sunday	Monday	Tuesday	Wednesday	Thursday	Friday	Saturday
		New Year's Day STATE HOLIDAY Holiday Campaign	2	3	4	5
6	7	8	9	10	11	12
13	14	15	16	17	Lee-Jackson Day STATE HOLIDAY	19
20	Martin Luther King, Jr. Day STATE HOLIDAY	22	23	Prophet's Birthday	25	26
27	28	29	30	31	December 2012 S M T W T F S 1 2 3 4 5 6 7 8 9 10 11 12 13 14 15 16 17 18 19 20 21 22 23 24 25 26 27 28 29	February 2013 S M T W T F S 1 2 3 4 5 6 7 8 9 10 11 12 13 14 15 16 17 16 19 20 21 22 23 24 25 26 27 28

January 2013













Smart, Safe & Sober Partnership

c/o Virginia Association of Chiefs of Police 1606 Santa Rosa Road, Suite 134 Henrico, VA 23229